CENAC STATS April 29, 2015

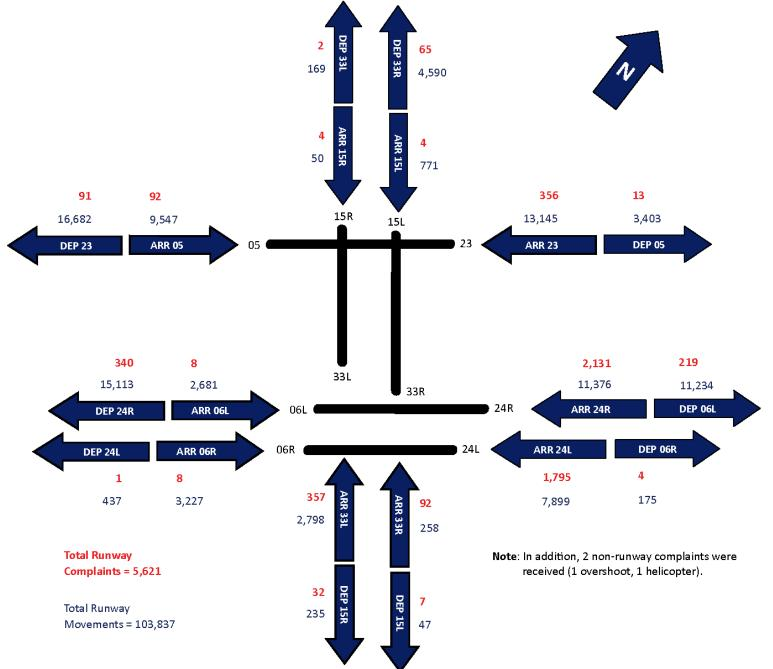






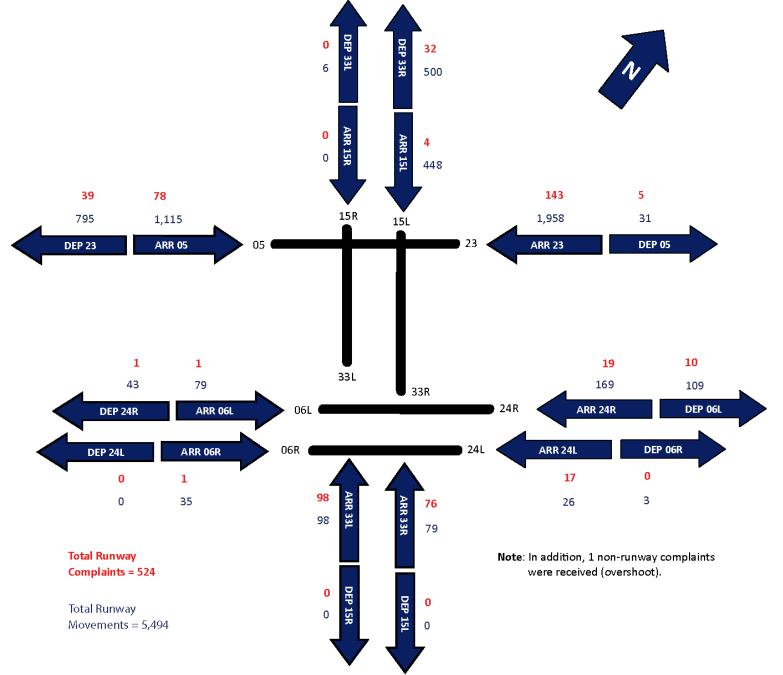
Runway Movements and Noise Complaints by Runway Operation

(January-March, 2015)



Runway Movements and Noise Complaints by Runway Operation

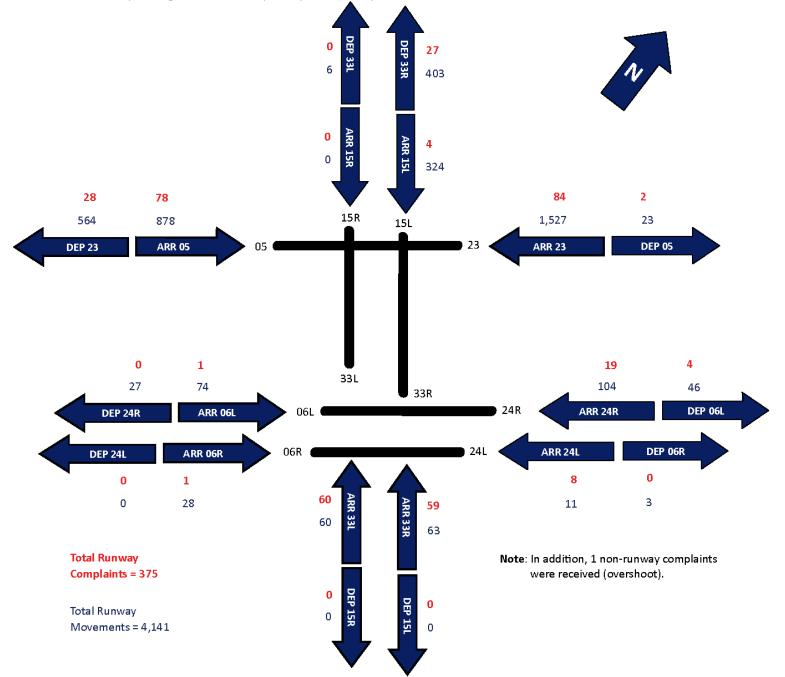
During Preferential Hours (January-March, 2015)





Runway Movements and Noise Complaints by Runway Operation

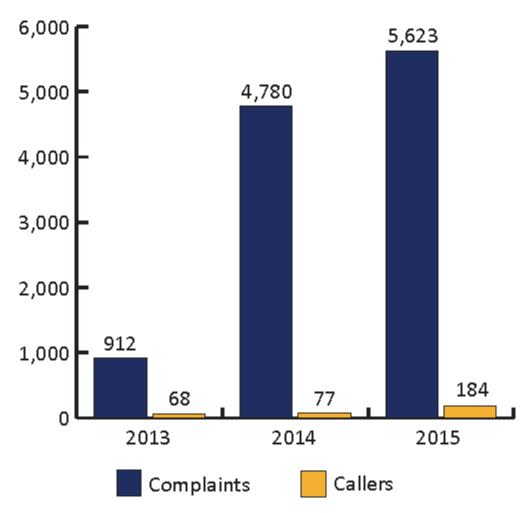
On Preferential Runways During Restricted Hours (January-March, 2015)



Noise Complaints and Callers

Noise Complaints and Callers

(January-March, 2013-2015)



Complaints by Federal Riding.

Federal Riding	Complaints	Callers
St. Paul's	2501	16
Parkdale - High Park	1862	12
Etobicoke Centre	885	82
Mississauga-Bram. South	104	8
Bramalea - Gore - Malton	57	5
Don Valley West (Ouest)	34	8
Halton	34	6
Etobicoke - Lakeshore	32	5
Eglinton - Lawrence	29	3
Oakville	17	9
Davenport	16	3
Mississauga East Cooksvil	10	3
Brampton West	9	2
York West (Ouest)	6	3
Willowdale	4	1
Vaughan	4	3
Mississauga-Streetsville	4	3
York Centre	3	1
Etobicoke North (Nord)	2	2
Mississauga-Erindale	2	1
Toronto-Danforth	2	2
Wellington Halton Hills	2	2
Don Valley East (Est)	1	1
York South (Sud) - Westo	1	1
Mississauga East (Est)	1	1
Toronto Centre	1	1
Total	5 6 23	184



Top Five Callers vs. All Other Callers

